Best Drawing of a Bird

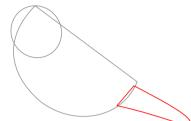
One of Tilly's treasures was her "best drawing of a bird". Use the instructions below to draw your best drawing of a bird.



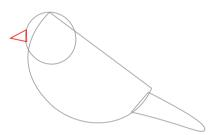
Draw a circle for the head.



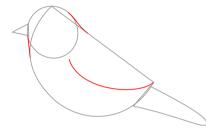
Draw a half circle for the body.




Draw a triangle with a round tip for the tail.



Draw a triangle for the beak.



Draw lines to create the form of the bird. A curve line for the neck, another curve line for the back of the head and a circle for the wings.



Draw the final outline of the bird with a darker pencil or pen.



Erase the sketch lines to reveal your best bird.

