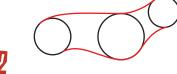
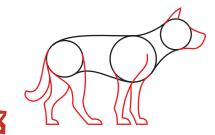
DRAWING DINGUES

Use the instructions below to draw a dingo.

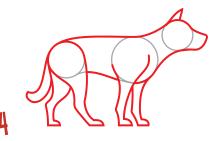
Draw 3 circles for the hind legs, front body and head.



Connect the 3 circles with wavy lines to create the whole body



Add the legs, snout, ear and tail.



Make a final outline for your Dingo and erase the guide lines.



Try drawing your Dingo below.

Visual Arts - ACAVAM115 - Develop and apply new techniques when making their artworks.



© LearnFromPlay | LearnFromPlay.com